



The webinar will begin at 12pm

# Session Housekeeping



Tim Colenback, LMSW
Assistant Dean for Enrollment Management
timot@umich.edu

# Send Us Questions

- Simply type your question into the "question box" at any time during the session.
- All questions will be responded to publicly unless you type "private" in front of your question in which case we will send you an individual response. No names are shown on the screen.
- Recorded Session and Slides will be posted: https://ssw.umich.edu/r/virtualopenhouse2022
- $\ oxdot$  All registered students will be emailed a recording of the session.

# Today's Agenda

#### Welcome

- Lorraine Gutiérrez, Associate Dean for Education Programs & Professor of Social Work
- MSW Curriculum and Upcoming Timelines
  - Tim Colenback, Assistant Dean for Enrollment Management
- Helpful Field Education Information
  - Stacy Peterson, Field Faculty and Lecturer
- Global Social Work Options
  - Katie Lopez, Director of Office of Global Activities

# Today's Agenda Continued

- Current Student Experience
  - Bailey Castillo, Current MSW Student
- Career Service Resources for New Students
  - Michelle Woods, Director of Career Services
- Wrap Up and Q&A

# Welcome!



Lorraine Gutiérrez
Associate Dean for Education Programs and Professor of Social Work
lorraing@umich.edu

# Curriculum Options & New Student Timeline



Tim Colenback, LMSW
Assistant Dean for Enrollment Management timot@umich.edu

# On-Campus MSW Program (Full Time)

- 60 or 45 Credits
- All Pathways Possible
- Advanced Standing
- □ 16-Month
- 20-Month
- U-M Sociology Sub-Plan
- UM Dearborn HHS
- MasterTrack MSW
- Masters International Volunteer Program

# On-Campus MSW Program (Part Time)

- Day Program
  - All pathways possible
  - 45 or 60 credit programs
  - 7 or 9 semesters to complete
- Evening and Weekends
  - Interpersonal Practice in Integrated Health, Mental Health, and Substance Abuse
  - 45 or 60 credit programs
  - 7 or 9 semesters to complete

# Online MSW Program

- Part-Time
- 7 semesters
- Advanced Standing
- MicroMasters/MasterTrack MSW
- U-M Sociology Sub-Plan
- UM Dearborn HHS
- Interpersonal Practice in Integrated Health, Mental Health, and Substance Abuse

# **MSW Pathway Options**

- Community Change
- Global Social Work Practice
- Interpersonal Practice in Integrated Health, Mental Health, and Substance Abuse (On-campus, Online, Part-Time Evening/Weekend)
- Management and Leadership
- Policy and Political Social Work
- Program Evaluation and Applied Research
- Social Work Practice with Older Adults and Families from a Lifespan Perspective
- Welfare of Children and Families

# Community Change

#### Careers

Examples of career (job) titles and positions relevant to this pathway include but are not limited to:

- Campus/Community Partnership
- Community Outreach Coordinator
- Evaluation Specialist
- Program Director
- Public Engagement Strategist

- Community Liaison
- Director of Public Policy
- Food Access Coordinator
- Program Manager
- Services Specialist

- Community Organizer
- Director/Coordinator
- Government Relations Officer
- Project Manager
- Volunteer Engagement Manager

#### Field Experience

- Community Based Organizations
- Higher Education
- Environmental Justice Organizations
- Community Cultural Arts Programs

- Cooperatives and Collectives
- Neighborhood Development
- Food Security Programs

- Advocacy Based Organizations
- Youth Development and Mentorship Programs
- Health Promotion Organizations

#### **Global Social Work Practice**

#### Careers

Examples of career (job) titles and positions relevant to this pathway include but are not limited to:

- Academic Advisor/Student Affairs Advisor (provide international student support)
- Capacity Building Specialist
- Case Manager (resettlement and immigration)

- International Family Development Specialist (i.e. international adoption)
- International Development Worker

Health Educator

Human Rights Advocate

Policy Advisor

Program Assistant (international or research grants)

- Program Development (international or research grants)
- State Department or U.S. Embassy Worker

Study Abroad Program Manager

#### Field Experience

- Michigan-based placements that focus on global issues/populations
- National based placements that focus on global issues/populations
- Field placements outside the US with <u>U-M partners</u>

# Interpersonal Practice in Integrated Health, Mental Health, and Substance Abuse

#### Careers

Examples of career (job) titles and positions relevant to this pathway include but are not limited to:

- Academic Advisor/Student Affairs
- Counselor Advocate (domestic violence, sexual assault)
- Hospice Social Worker
- Probation Officer
- Substance Abuse Counselor

- Case Manager
- Forensic Social Worker
- Medical Social Worker
- School Social Worker
- Therapist/Clinical Social Worker

- Counselor (individual, couples and/or families)
- Home-Based Social Worker
- Mental Health Social Worker
- Social Worker Behavioral Health
- Wellness Coordinator/Coach

#### Field Experience

- Hospitals and Health Systems
- Mental Health Clinics
- Grief and Bereavement Programs/Hospice Organizations
- Higher Education

- Behavioral Health Centers
- Family Service Agencies
- Outpatient Clinics

- Community Mental Health
- Substance Use Treatment Programs
- Community Support Programs

### Management and Leadership

#### Careers

Examples of career (job) titles and positions relevant to this pathway include but are not limited to:

- Assistant Director
- Education and Training Coordinator
- Manager of Quality Improvement
- Site Manager

- Data Manager
- Events Coordinator
- Program Director
- Supervisor

- Development Associate
- Grant Writer/Manager
- Project Manager
- Volunteer Coordinator

#### Field Experience

- Community Support Programs
- Government Agencies
- Hospitals

- Higher Education
- Professional Associations
- Advocacy Programs

- Schools
- Behavioral Health Centers
- Cooperatives and Collectives

### Policy and Political Social Work

#### Careers

Examples of career (job) titles and positions relevant to this pathway include but are not limited to:

- Campaign Advisor/Manager
- Elected & Appointed Official/Politician

Legislative Aide

Lobbyist

Policy Advisor

Policy Advocate

Policy Analyst

Policy Strategist

#### Field Experience

Types of agencies and settings where students in this pathway may engage in field learning:

- Engage in community and constituent services
- Conduct policy research, writing, analysis, and evaluation
- Participate in advocacy and lobbying

 Connect political, economic, and social processes and their implication for policy development and implementation

Field Sites where Policy & Political Social Work students have recently completed relevant field placements, include:

Political Offices

Professional Associations

Advocacy Groups

- Legal Offices or Organizations
- Government Agencies

### Program Evaluation and Applied Research

#### Careers

Examples of career (job) titles and positions relevant to this pathway include but are not limited to:

- Clinical Research Project Manager
- Data Manager/Management Specialist
- Impact Measurement Specialist
- Policy Analyst
- Research Assistant or Research Associate
- Survey Specialist

- Community Development Specialist
- Evaluation and Improvement Analyst
- Legislative Financial Analyst
- Presidential Management Fellow
- Research Coordinator

- Consultant
- Foundation Project Officer
- PhD student
- Program Evaluator/Program Evaluation Specialist
- Strategy Analyst

#### Field Experience

- Healthcare systems (such as clinical research, quality improvement units)
- Social science research labs, centers
- Foundations, Corporations, Social Impact/Social Entrepreneur organizations

- County-based community and economic development units
- Research institutes
- Evaluation firms

- City and State government planning units
- National organizations

#### Welfare of Children and Families

#### Careers

Examples of career (job) titles and positions relevant to this pathway include but are not limited to:

- Behavioral Health Consultant
- Infant/Child Mental Health Specialist
- School Social Worker

- Case Manager/Supervisor
- Probation Officer Juvenile Justice
- Youth Development Professional/Coordinator

- Child Welfare Worker
- Program Coordinator

#### Field Experience

Types of agencies and settings where students in this pathway may engage in field learning:

- Child Welfare Agencies
- Behavioral Health Centers
- Youth Mentorship Programs

- Schools
- Residential Facilities
- Higher Education

- Juvenile Justice Agencies
- Government Agencies
- Healthcare Settings

School Social Work Certification

# Social Work Practice with Older Adults and Families from a Lifespan Perspective

#### Careers

Examples of career (job) titles and positions relevant to this pathway include but are not limited to:

- Adult Protective Services Worker
- Coordinator of Care (nursing home, long-term care, rehab care and dementia care units)
- Palliative Care Social Worker
- Program Planner

- Case Manager
- Family Support Coordinator
- Policy Advisor

- Community Outreach Coordinator
- Hospice Care Social Worker
- Policy Advocate

#### Field Experience

- Hospitals
- Dementia Care
- Community Based Support Programs
- Substance Abuse Clinics

- Hospice Centers
- Skilled Nursing Facilities
- Government Agencies

- Senior Centers
- Senior Living Communities
- Outpatient Health Clinics

# **Special Programs**

- Child Welfare Scholarship Program
- Community-Based Initiative in Detroit
- □ Geriatric Scholarship Program
- Global Activities Scholarship Program

# **Special Programs Continued**

- Integrated Health with Medically Underserved Populations
- Jewish Communal Leadership Program
- National Community Scholars Program
- New Leaders in African-Centered Social Work
- Masters International Volunteer Program

# **Dual Degree Programs**

- Social Work and Business Administration
- Social Work and Information
- Social Work and Law
- Social Work and Public Health
- Social Work and Public Policy
- Social Work and Urban Planning
- Student-Initiated Dual Degree Program

# Questions About Your Pathway?

- Pathways are declared when students submit their field applications (May/June or October) or when you accept certain special program offers
- To speak with an admissions counselor about the best program plan for your career goals, email: ssw.msw.info@umich.edu
- To change pathway, complete form at: https://ssw.umich.edu/assets/change-in-pathway/

# Timeline for On-Campus Students

- April 27<sup>th</sup> Introduction to Field Education Webinar
- May August Review incoming <u>student toolkit</u>
   & weekly emails
- May June (dates TBD) Field Application Due for students starting field in Fall 2022 term
- June Registration and course planning information is sent via e-mail

# Timeline for On-Campus Students Cont.

- June View course advising information online
- June/July Optional individual course planning (by phone or zoom)
- July Registration
- August 23 26: Attend SEED Orientation (a combination of in-person and virtual activities)
- August 29<sup>th</sup> Classes and Field Education Begin

# Timeline for Online Students Beginning in May 2022

- MasterTrack MSW Students
  - Finish courses by May 1st

#### All Students:

- Submit final transcripts if required
- Review online student toolkit
- Attend the Spring/Summer Online Admitted Student Information Session on April 14th
- Register for online MSW courses on April 15
- Complete MSW pre-coursework beginning May 3rd
- Complete Orientation and Intro. to Social Work Course online May 13-15th
- Begin MSW courses begin on May 17th

# Timeline for Online Students Beginning in August 2021

- MasterTrack MSW Students
  - Finish courses by August 14th
- All Students
  - Submit final transcripts if required
  - Review <u>online student toolkit</u> shared at the end of May
  - Register for MSW courses in July
  - Attend the Spring/Summer Online Admitted Student Information Session date will be sent via email
  - Complete MSW pre-coursework beginning August 22nd
  - Complete Orientation and Intro. to Social Work Course, August 26-28
  - Begin MSW courses begin on August 30th

# Field Education



Stacy L. Peterson, LMSW, ASCW Field Faculty & LEO Lecturer Office of Field Education ssw-fieldoffice@umich.edu

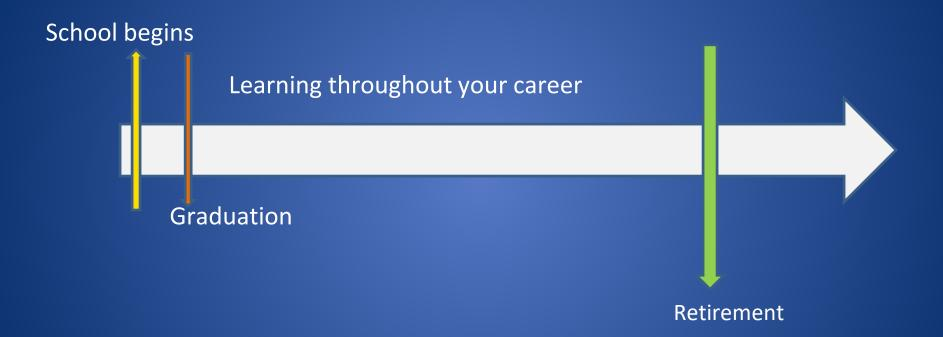
# Why?

- Field Placement is designed to help the student increase their knowledge, comprehension, and application of the CSWE competencies.
  - Students are expected to:
    - Integrate life experiences, classroom education, previous work/volunteer experiences and apply them to field
    - Reflect on their strengths and areas for growth

### How?

- 25% of your graduate education is in field placement (14/60 credits)
- Placed by Pathway
  - Students should add to the breadth to their knowledge and not do what they have already done
  - Completing the application process gives us an idea of what you are looking to learn in field
  - Students will lay the foundation for lifelong learning

# **Career Timeline**



### What?

- Sample field placement activities:
  - Provide individuals with durable power of attorney paperwork, and assist in the completion
  - Develop a curriculum for an anger management group
  - Be part of a team doing a needs assessment
  - Organize a community around a social justice issue
  - Develop a program evaluation project with a team

# Critical components

- Transportation to and from field is your responsibility.
  If you don't have access to a car, your options for field
  placements will be limited. Most sites either require a
  car to get to the agency, or require a car while at field
  for community meetings or client site visits.
- Many students come in with a preference for longterm therapy placements. However, Interpersonal Practice (IP) is defined in many ways, and very few sites offer opportunities for long-term therapy.

# Now What?

- Reflect on your goals and why you are considering social work
- Expect to be uncomfortable. Field should stretch your abilities as you prepare for a professional career
- Be open to new experiences & get ready to venture outside your comfort zone

# Important Field Dates for Full Time On-Campus Students

 April 27<sup>th</sup> – Introduction to Field Education & Career Center Webinar

- May June (dates TBD) Field Application
   Due for students starting field in Fall 2022
  - OFE will email you with details

# Field for Part-Time Students

- Part-Time On-Campus Students
  - Start field 12-16 months into the program
  - OFE will email you with details closer to your field application cycle
- Part-Time Online Students
  - Start field 12-16 months into the program
  - However, your field application cycle is <u>different</u> from on-campus students!
  - You will be invited to a field webinar specifically for online students during your first term in the program

#### Field Questions?

Office of Field Education

Phone: (734) 764-5331

Leave a voicemail to receive a return call

Email: ssw-fieldoffice@umich.edu

## Office of Global Activities



Katie Lopez
Office of Global Activities Director &
Adjunct Clinical Assistant Professor

## Global Social Work Options

- Global Social Work Pathway all students
- Global Activities Scholars Program (GASP) 16-month, Advanced Standing, Mastertrack, or UM Sociology & SW students
- Local field placements with a global focus all students
- National field placements with a global focus 16-month, Advanced Standing, Mastertrack, or UM Sociology & SW students
- Global Independent Study Grant all students
- Masters International Volunteer Program 20-month or Advanced Standing
- Peace Corps Coverdell Fellows all students
- Global Course Extension- all students

## Global Independent Study Grant



# Peace Corps Masters International Volunteer Program



#### Global Course Extension





# Global Course Extension in New York City Human Rights & Social Justice

**Travel dates:** August 20 - August 26 **Student cost:** approximately \$325\*

\*The remaining cost will be subsidized by the Associate Dean for Educational Programs and the Office of Global Activities. Additional \$150 need-based scholarships are available to students who qualify. Students selected for this trip will receive further information.

### Student Funding

- Global Activities Scholars Programtuition scholarship and travel stipend
- Global Independent Study Grant- Up to \$2,000
- Masters International Volunteer Programtuition scholarship in the term(s) following successful completion of Peace Corps Service
- Peace Corps Coverdell Fellows Programtuition scholarship
- Office of Global Activities Event Grant

### **Application Deadlines**

- Global Activities Scholars Program-Deadline Extended to April 1st!
- National field placement with a global focus-Email <a href="mailto:ssw.oga@umich.edu">ssw.oga@umich.edu</a> if interested
- Peace Corps Coverdell Fellows-Deadline April 29, 2022
- Masters International Volunteer Program-Deadline August 31<sup>th</sup>
- Global Independent Study Grant-Deadline mid January

#### Thank You!


We look forward to meeting you this fall.

www.ssw.umich.edu/public/OGA/

ssw.oga@umich.edu

734-615-0012


#### The Current Student Experience



- Pathway: Global Social Work
- Track: 16-month
- Global Activities
  Scholar
- Expected
  Graduation:
  April 2022

Bailey Castillo (baimc@umich.edu)

#### **Career Services**



Michelle Woods, LMSW - Clinical and Macro Practice Director of Career Services ssw-cso@umich.edu

## What are some of the services provided by the Career Services Office?

Workshops
Alumni Networking Opportunities
Licensure Information and Test Preparation
Writing Assistance
ePorfolio Development
Mock Interviews
Resume and Field Application Support

## Licensure Checklist

- Identify Jurisdiction/State
- Identify Your License Category/Name
- Requirements for your license category
- Note when you can apply
- Forms on Jurisdiction/State Website

https://ssw.umich.edu/student-life/career-services/licensing-and-exam-preparation

#### Thank You!

We look forward to supporting you as students and future alumni.

ssw-cso@umich.edu

# Where can I find up-to-date info. for incoming students?

Admitted Student Resources Webpage:

https://ssw.umich.edu/admissions/msw/admitted-students

#### Admissions

▼ Connect with SSW

▶ Overview

Current Student Virtual Meetings

Prospective Student Webinar

Contact MSW Admissions Counselor

Speak with a Current MSW Student

Request MSW Program Information

MSW Brochure and Flyers

#### MSW Application & Deadlines

Learn more »

#### Connect on Facebook

Connect with other prospective and admitted students on Facebook.

Visit us on Facebook »

Home / Admissions / Connect with SSW



#### **Connect with SSW**

Thank you for your interest in the University of Michigan School of Social Work. SSW represents a remarkable collective of researchers, teachers and practitioners who provide a unique educational experience for our students.

We also have the resources of U-M, a top academic and research institution, providing you with the opportunity to work with other students and faculty across the health sciences, business, law, the arts, etc.

We invite you to join us and take advantage of what SSW and U-M have to offer you.

#### Ways to Connect







Go to: ssw.umich.edu/admissions/connect

## Questions?

#### Office of Student Services

(734) 936-0961 ssw.msw.info@umich.edu

U-M School of Social Work 1080 South University Ave. Room 1748 Ann Arbor, MI 48109-1106



https://ssw.umich.edu/ 9-4pm (EST)

# Thank you for joining Virtual Open House



We look forward to seeing you soon in Ann Arbor!